

Daily Derivatives & Market Report

CONTENTS					
Page No.	Particulars				
2	Market Summary				
3	Nifty Futures – Derivatives Snap				
4	Bank Nifty Futures – Derivatives Snap				
5	Activity in Nifty Options				
6	What do Nifty Technical suggest				
7	Derivative Analysis				
8	Disclaimer				

Index Trend Analysis

Pivot(Daily)	Close	S2	S 1	Pivot	R1	R2	Daily	Weekly	Monthly
Nifty	9616	9572	9594	9621	9643	9669	Sell	Buy	Buy
Sensex	31096	30941	31018	31122	31199	31303	Sell	Buy	Buy
Nifty Futures	9620	9581	9601	9622	9641	9662	Sell	Buy	Buy
Bank Nifty	23470	23326	23398	23514	23586	23702	Sell	Buy	Buy
CNX IT	10471	10235	10353	10432	10551	10630	Sell	Buy	Buy



Market Summary

Domestic Indices	Close	Points	% Chg
SENSEX	31095.7	-166.4	-0.53
NIFTY	9616.4	-51.85	-0.54
MIDCAP	14796.1	-79.27	-0.53
SMLCAP	15454.1	-95.11	-0.61
BSEFMC	10108.6	-37.07	-0.37
AUTO	24312.4	-178.4	-0.73
POWER	2206.6	-1.95	-0.09
REALTY	1993.9	-6.85	-0.34
BSE IT	10142.5	41.95	0.42
BANKEX	26546.7	-273.5	-1.02
OILGAS	13755.2	-43.77	-0.32
METAL	11346.9	-44.37	-0.39

Currency Futures	Close	Pre. Pts	% Chg
28-June-16 EUR-INR	72.55	72.06	0.64
28-June-16 USD-INR	64.56	64.40	0.26
28-June-16 GBP-INR	82.05	82.33	-0.26
28-June-16 JPY-INR	58.81	58.40	0.70

Advance/ Decline	Adv	Dec	Un Ch.
NSE	569	1104	72
BSE	1019	1673	183

FII/DII Capital Mkt*	Buy	Sell	Net
FII	3279	3449	(169)
DII	2395	2458	(63)

*NOTE: - FII AND DII data figure is provisional

Market Commentary

Indian markets made a nervous start to the week as the benchmarks plummeted over half a percent, as investors took profits off the table ahead of IIP and inflation data due later in the day. Sentiments remained dismal, as the State Bank of India expressed concern that demonetisation, announced in November 2016, may continue to result in slowing down of the economy, and adversely affect its business. It said that the long-term impact of this move on the Indian economy and the banking sector is uncertain. Besides, weak global cues coupled with depreciation in Indian rupee against the dollar too weighed down sentiments.

On the global front, Asian equity markets ended mostly lower on Monday, as markets turned cautious, ahead of a US Federal Reserve policy meeting that could give hints on the pace of further rate tightening in the months to come and next year. With the Fed widely expected to raise interest rates at its two-day meeting that ends on Wednesday, investors will be focusing on whether the central bank thinks the U.S. economy is robust enough to withstand further rate hikes through 2017 and how it plans to whittle down its massive balance sheet. Further, Japanese shares ended lower after the country's core machinery orders fell more than expected in April, casting doubt on the strength of companies' capital spending and adding to concerns about the country's fragile economic recovery.

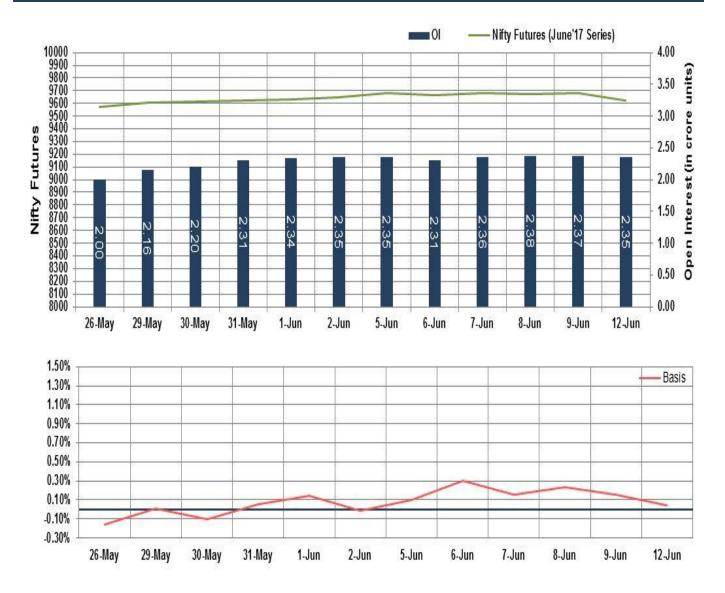
Market Turnover & FII Derivative Data

Market TO	Current	Previous	Net%
BSE CASH	3281	3356	(2)
NSE CASH	20226	22334	(9)
NSE FO	331652	332808	(0)

FII Derivatives	Buy	Sell	Net
Ind. Futures	1332	2635	(1304)
Ind. Options	26417	25820	596
Stk. Futures	6640	7247	(607)
Stk. Options	4852	4889	(38)

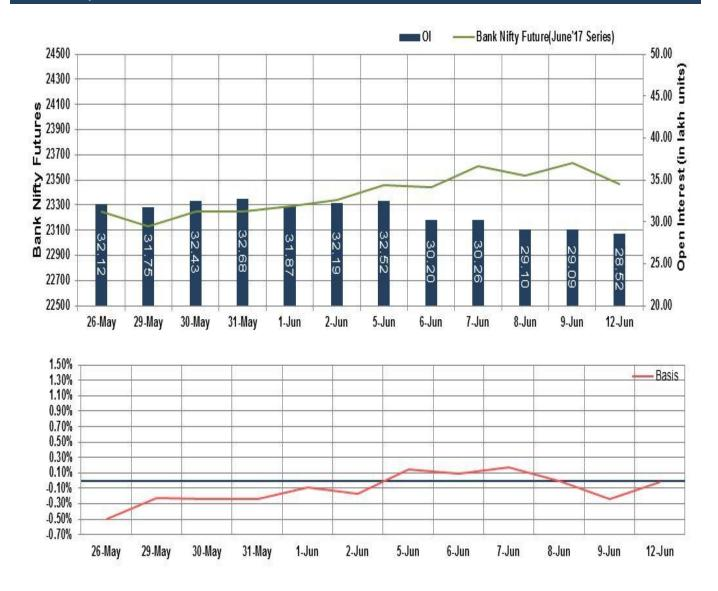


Nifty Futures



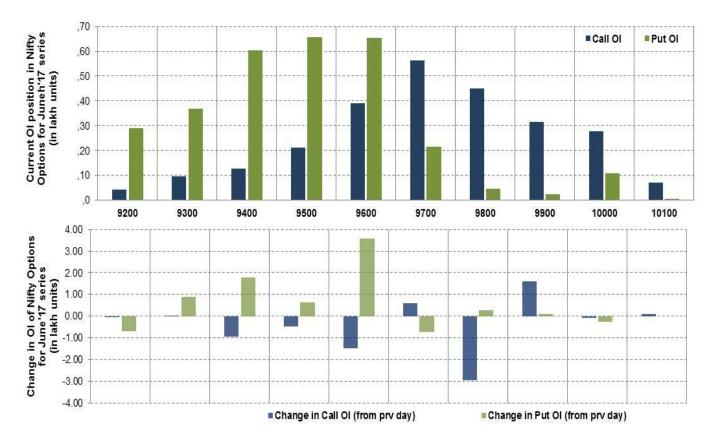


Bank Nifty Futures





Nifty Options



Note – Change in OI of Nifty Options refers to change from previous trading day Source-NSE, SIHL Derivatives Research (Institutional Equities)

- → Among Nifty calls 9,700 SP from the May month expiry was the most active call with an addition of 0.63 million in open interest.
- → Among Nifty puts, 9,500 SP from the May month expiry was the most active put with an addition of 0.57 million open interests.
- → The maximum OI outstanding for Calls was at 9,700 SP (6.25mn) and that for Puts was at 9,500 SP (7.14mn).



Nifty Technical & Indices Levels



Nifty Cash prices have settled at 9616.4 down by 0.54% from its previous close. On the upper side it has resistance of 9700 and 9750 levels, while lower side it has support of 9550 and 9510 levels. Intraday traders should be cautious and take position accordingly.



Fresh Longs ↑ Open Interest ↑ Price								
Script	Prev. OI	Cur. OI	% Chg. Ol	LTP	Price % Chg			
IBREALEST	24,500,000	27,780,000	13.39	181.75	2.39			
UJJIVAN	6,968,400	7,717,200	10.75	300.30	0.32			
INFY	31,105,500	32,990,000	6.06	968.25	1.57			
RELCAPITAL	12,109,500	12,525,000	3.43	591.20	0.03			
Short-Covering + Open Interest*	► Price	· · · ·						
Script	Prev. OI	Cur. OI	% Chg. Ol	LTP	Price % Chg			
TECHM	12,729,200	12,174,800	-4.36	397.65	2.22			
JETAIRWAYS	4,320,000	4,090,000	-5.32	536.65	1.25			
PVR	418,800	394,800	-5.73	1489.90	0.89			
GMRINFRA	262,440,000	243,720,000	-7.13	17.85	4.69			
Fresh Shorts + Open Interest + P								
Script	Prev. OI	Cur. OI	% Chg. Ol	LTP	Price % Chg			
RCOM	104,520,000	116,628,000	11.58	18.50	-0.80			
DLF	35,525,000	39,225,000	10.42	184.65	-0.78			
BANKINDIA	27,006,000	29,688,000	9.93	136.15	-4.56			
TITAN	5,472,000	5,937,000	8.50	518.25	-1.90			
Long Unwinding + Open Interest	↓ Price	· · · ·						
Script	Prev. OI	Cur. OI	% Chg. Ol	LTP	Price % Chg			
CHOLAFIN	333,000	310,500	-6.76	1046.50	-0.36			
HDIL	31,824,000	29,280,000	-7.99	87.20	-1.36			
ORIENTBANK	19,626,000	18,018,000	-8.19	140.20	-6.84			
MARUTI	1,785,900	1,631,550	-8.64	7404.85	-0.95			



Disclaimer:

The Information provided by SMS or in newsletter or in any document has been prepared by Shah Investor's Home Ltd (SIHL). The Information provided by SMS or in newsletter does not constitute an offer or solicitation for the purchase or sale of any financial instrument or as an official confirmation of any transaction. The information contained herein is from publicly available data or other sources believed to be reliable, but we do not represent that it is accurate or complete and it should not be relied on as such. SIHL or any of its affiliates/ group companies shall not be in any way responsible for any loss or damage that may arise to any person from any inadvertent error in the information contained in this report or SMS. This Information provided by SMS, reports or in newsletter is provided for assistance only and is not intended to be and must not alone be taken as the basis for an investment decision. The user assumes the entire risk of any use made of this information. Each recipient of this Information provided by SMS, report or in newsletter should make such investigation as it deems necessary to arrive at an independent evaluation of an investment in the securities of companies referred to in this information provided by SMS, report or in newsletter should make such investigation provided by SMS, report or in newsletter should make such investigation provided by SMS, report or in newsletter should make such investigation as it deems necessary to arrive at an independent evaluation of an involved), and should consult his own advisors to determine the merits and risks of such investment. The investment discussed or views expressed may not be suitable for all investors. This information is strictly confidential and is being furnished to you solely for your information.

The information should not be reproduced or redistributed or passed on directly or indirectly in any form to any other person or published, copied, in whole or in part, for any purpose. The information provided by report or SMS is not directed or intended for distribution to, or use by, any person or entity who is a citizen or resident of or located in any locality, state, country or other jurisdiction, where such distribution, publication, availability or use would be contrary to law, regulation or which would subject SIHL and affiliates/ group companies to any registration or licensing requirements within such jurisdiction. The distribution provided by SMS or in newsletter in certain jurisdictions may be restricted by law, and persons in whose possession this Information provided by SMS, report or in newsletter comes, should inform themselves about and observe, any such restrictions. The information given or Information provided by SMS, report or in newsletter is as of the date of the issue date of report or the date on which SMS provided and there can be no assurance that future results or events will be consistent with this information. This information is subject to change without any prior notice. SIHL reserves the right to make modifications and alterations to this statement as may be required from time to time. However, SIHL is under no obligation to update or keep the information current.

Nevertheless, SIHL is committed to providing independent and transparent recommendation to its client and would be happy to provide any information in response to specific client queries. Neither SIHL nor any of its affiliates, group companies, directors, employees, agents or representatives shall be liable for any damages whether direct, indirect, special or consequential including lost revenue or lost profits that may arise from or in connection with the use of the information. Past performance is not necessarily a guide to future performance. The disclosures of interest statements incorporated in the Information provided by SMS, report or in newsletter are provided solely to enhance the transparency and should not be treated as endorsement of the views expressed in the report. The analyst for this report certifies that all of the views expressed in this report accurately reflect his or her personal views about the subject company or companies and its or their securities, and no part of his or her compensation was, is or will be, directly or indirectly related to specific recommendations or views expressed in this report.

About Us:

Shah Investor's Home Ltd (SIHL) is an ISO 9001:2008 Certified financial Services Company established in 1994 at Ahmadabad, Gujarat. Customer satisfaction is guaranteed through our diversified product portfolio, professional management and customer first attitude. SIHL was the first broking house in Gujarat with membership in National Securities Depository Ltd (NSDL) and was the first broking name providing services in NSE F&O in Ahmedabad. Today, SIHL ranks among the top most players in Gujarat in retail stock broking area with 45 branches, 350 franchisee across India and providing service to more than 1,25,000 clients.